
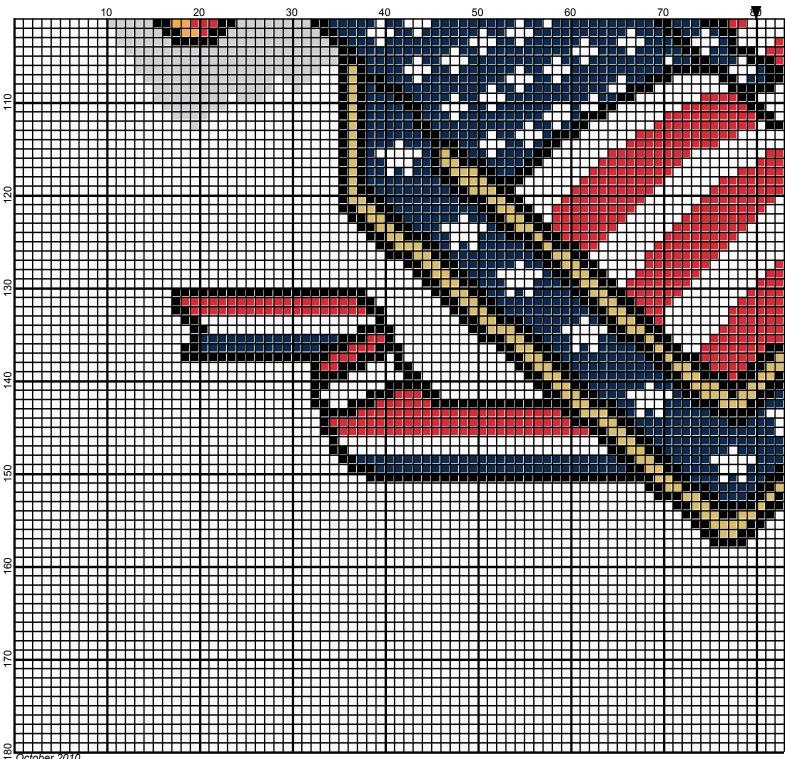



## proudtobe by Donna Hammell





October 2010

## proudtobe by Donna Hammell



October 2010

## proudtobe

Author:	Donna Hammell		
Copyright:	October 2010		
Website:	www.donnascrochetshoppe.com		
Grid Size:	160W x 180H		
Design Area:	16.00" x 18.00" (160 x 180 stitches)		

Legend:				
[2] 001	RH012 Black	[2] 001 rh001 White	[2] 001 RH914 Country Red	[2] 001 RH412 Silver
[2] 001	RH853 Soft Navy	[2] 001 RH245 Orange	[2] 001 RH645 Honey Gold	

Instructions for using the graph.

GAUGE= 5 STS = 1" 4 ROWS = 1"

I USED SIZE "H" AFGHAN HOOK, USE WHATEVER SIZE GIVES YOU THE CORRECT GAUGE. CAN BE DONE IN AFGHAN STITCH OR SINGLE CROCHET.

EACH SQUARE ON THE GRAPH REPRESENTS 1 STITCH. FOR SINGLE CROCHET READ THE CHART FROM RIGHT TO LEFT, AND THEN LEFT TO RIGHT. IF USING AFGHAN STITCH ALWAYS READ FROM THE RIGHT.

TO START: CHAIN ONE MORE STITCH THAN GRAPH.

YOU WILL NEED TO ADD STITCHES TO MAKE THE PIECE WIDER, AND ADD ROWS TO MAKE IT LONGER. THE DESIGN IS CENTERED, SO ADD STITCHES EVENLY TO BOTH SIDES.

ESTIMATED YARN NEEDED: COUNTRY RED: 2 OUNCES WHITE:21 OUNCES SOFT NAVY:2 OUNCES BLACK: 4 OUNCES GOLD: 1 OUNCE ORANGE: 1 OUNCE SILVER 1 OUNCE