
pink_nation_100x40 by Donna Hammell



Legend: RHS-722 RHS-316

Printed by PCStitch Page: 1

pink nation 100x40

Author: Donna Hammell
Copyright: March 2023

Website: www.donnascrochetshoppe.com

Grid Size: 100W x 40H

Design Area: 10.00" x 5.00" (100 x 40 stitches)

Legend:

[2] RHS 722 Pretty N Pink [2] RHS 316 Soft White

Instructions for using the graph.

GAUGE= 5 STS = 1" 4 ROWS = 1"

I USED SIZE "H" AFGHAN HOOK,USE WHATEVER SIZE GIVES YOU THE CORRECT GAUGE. CAN BE DONE IN AFGHAN STITCH OR SINGLE CROCHET.


EACH SQUARE ON THE GRAPH REPRESENTS 1 STITCH. FOR SINGLE CROCHET READ THE CHART FROM RIGHT TO LEFT, AND THEN LEFT TO RIGHT. IF USING AFGHAN STITCH ALWAYS READ FROM THE RIGHT.

TO START: CHAIN ONE MORE STITCH THAN GRAPH.

IF YOU NEED TO ADD STITCHES TO MAKE THE PIECE WIDER, AND ADD ROWS TO MAKE IT LONGER. THE DESIGN IS CENTERED, SO ADD STITCHES EVENLY TO BOTH SIDES.


ESTIMATED YARN NEEDED:

WHITE; 170 YDS PINK: 10 YDS



Legend:

Printed by PCStitch Page: 1



■ RHS-722 □ RHS-316

Printed by PCStitch Page: 2