

incredibles jack jack 150x180

Author: Donna Hammell Copyright: November 2022

Website: www.donnascrochetshoppe.com

Grid Size: 150W x 180H

Design Area: 15.00" x 22.50" (150 x 180 stitches)

Legend:

☐ [2] RHS 312 Black ☐ [2] RHS 886 Blue ☐ [2] RHS 724 Baby Pink ☐ [2] RHS 313 Aran ☐ [2] RHS 390 Hot Red ☐ [2] RHS 235 Lemon ☐ [2] RHS 311 WHITE

Instructions for using the graph.

GAUGE= 5 STS = 1" 4 ROWS = 1"

I USED SIZE "H" AFGHAN HOOK,USE WHATEVER SIZE GIVES YOU THE CORRECT GAUGE. CAN BE DONE IN AFGHAN STITCH OR SINGLE CROCHET.


EACH SQUARE ON THE GRAPH REPRESENTS 1 STITCH. FOR SINGLE CROCHET READ THE CHART FROM RIGHT TO LEFT, AND THEN LEFT TO RIGHT. IF USING AFGHAN STITCH ALWAYS READ FROM THE RIGHT.

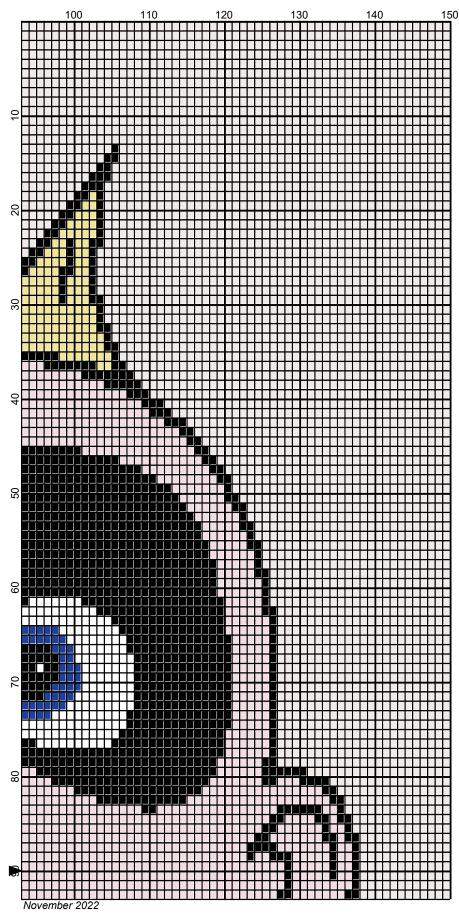
TO START: CHAIN ONE MORE STITCH THAN GRAPH.


YOU WILL NEED TO ADD STITCHES TO MAKE THE PIECE WIDER, AND ADD ROWS TO MAKE IT LONGER. THE DESIGN IS CENTERED, SO ADD STITCHES EVENLY TO BOTH SIDES.

ESTIMATED YARN NEEDED: ARAN/BACKGROUND: 1005 YDS WHITE:22 YDS BABY PINK: 225 YDS BLACK: 280 YDS

RED: 210 YDS BLUE: 9 YDS LEMON: 10 YDS







Legend:

