

## giraffe sitting 100x100

Author: Donna Hammell Copyright: January 2023

Website: www.donnascrochetshoppe.com

**Grid Size:** 100W x 100H

**Design Area:** 10.00" x 12.50" (100 x 100 stitches)

Legend:

 [2] HOB 398867 Antique White
 ■ [2] HOB 398610 Toasted Almond

 [2] HOB 514059 Cream
 □ [2] HOB 398834 Yellow

Instructions for using the graph.

GAUGE= 5 STS = 1" 4 ROWS = 1"

I USED SIZE "H" AFGHAN HOOK,USE WHATEVER SIZE GIVES YOU THE CORRECT GAUGE. CAN BE DONE IN AFGHAN STITCH OR SINGLE CROCHET.

EACH SQUARE ON THE GRAPH REPRESENTS 1 STITCH. FOR SINGLE CROCHET READ THE CHART FROM RIGHT TO LEFT, AND THEN LEFT TO RIGHT. IF USING AFGHAN STITCH ALWAYS READ FROM THE RIGHT.

TO START: CHAIN ONE MORE STITCH THAN GRAPH.

IF YOU NEED TO MAKE THE PIECE WIDER ADD AN EVEN NUMBER OF STITCHES TO BOTH SIDES, AND ADD ROWS TO MAKE IT LONGER. THE DESIGN IS CENTERED, SO ADD STITCHES EVENLY TO BOTH SIDES.


ESTIMATED ILT YARN NEEDED:


ANTIQUE WHITE: 475 YDS


CREAM: 50 YDS

TOASTED ALMOND: 50 YDS

YELLOW: 81 YDS







Legend:

