


## dallas\_mavericks\_240x240 by Donna Hammell





## dallas\_mavericks\_240x240 by Donna Hammell

Printed by PCStitch



## dallas\_mavericks\_240x240 by Donna Hammell



## dallas\_mavericks\_240x240

Author:	Donna Hammell
Copyright:	March 2011
Website:	www.donnascrochetshoppe.com
Grid Size:	240W x 240H
Design Area:	24.00" x 30.00" (240 x 240 stitches)

Legend:

 [2] 001
 RH012
 Black
 [2] 001
 RH822
 True Blue
 [2] 001
 RH412
 Silver
 [2] 001
 rh001
 White

Instructions for using the graph.

GAUGE= 5 STS = 1" 4 ROWS = 1"

I USED SIZE "H" AFGHAN HOOK, USE WHATEVER SIZE GIVES YOU THE CORRECT GAUGE. CAN BE DONE IN AFGHAN STITCH OR SINGLE CROCHET.

EACH SQUARE ON THE GRAPH REPRESENTS 1 STITCH. FOR SINGLE CROCHET READ THE CHART FROM RIGHT TO LEFT, AND THEN LEFT TO RIGHT. IF USING AFGHAN STITCH ALWAYS READ FROM THE RIGHT.

TO START: CHAIN ONE MORE STITCH THAN GRAPH.

IF YOU NEED TO MAKE THE PIECE WIDER ADD AN EVEN NUMBER OF STITCHES TO BOTH SIDES, AND ADD ROWS TO MAKE IT LONGER. THE DESIGN IS CENTERED, SO ADD STITCHES EVENLY TO BOTH SIDES. WHITE:35 OUNCES BLACK: 16 OUNCES SILVER: 4 OUNCE TRUE BLUE: 6 OUNCES