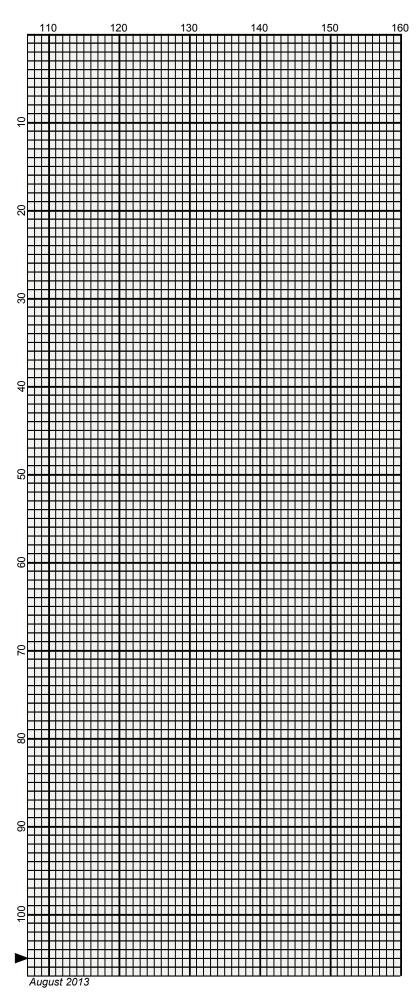


Page: 1 Printed by PCStitch




Printed by PCStitch Page: 2

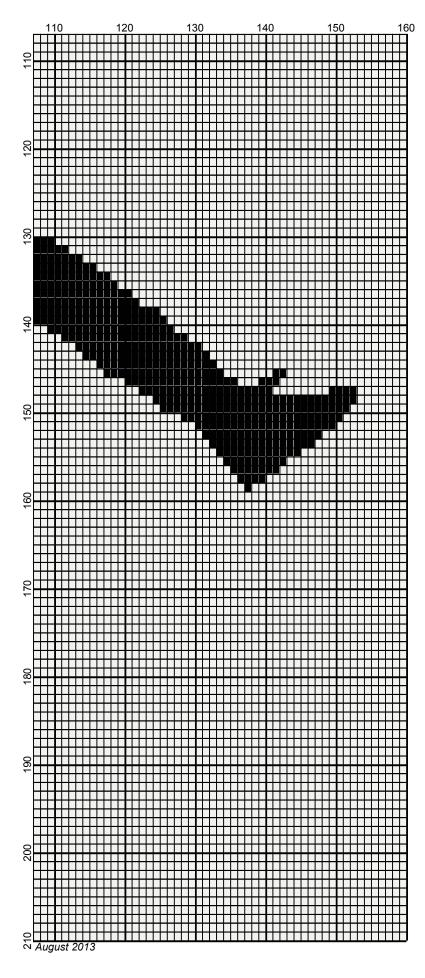
Legend:

RHS-312

RHS-316



Printed by PCStitch Page: 3



Printed by PCStitch Page: 4

basketball_man_160x210

Author: Donna Hammell
Copyright: August 2013

Website: www.donnascrochetshoppe.com

Grid Size: 160W x 210H

Design Area: 16.00" x 26.25" (160 x 210 stitches)

Legend:

[2] RHS 312 Black [2] RHS 316 Soft White

Instructions for using the graph.

GAUGE= 5 STS = 1" 4 ROWS = 1"

I USED SIZE "H" AFGHAN HOOK,USE WHATEVER SIZE GIVES YOU THE CORRECT GAUGE. CAN BE DONE IN AFGHAN STITCH OR SINGLE CROCHET.

EACH SQUARE ON THE GRAPH REPRESENTS 1 STITCH. FOR SINGLE CROCHET READ THE CHART FROM RIGHT TO LEFT, AND THEN LEFT TO RIGHT. IF USING AFGHAN STITCH ALWAYS READ FROM THE RIGHT.

TO START: CHAIN ONE MORE STITCH THAN GRAPH.

IF YOU NEED TO MAKE THE PIECE WIDER ADD AN EVEN NUMBER OF STITCHES TO BOTH SIDES, AND ADD ROWS TO MAKE IT LONGER. THE DESIGN IS CENTERED, SO ADD STITCHES EVENLY TO BOTH SIDES.

ESTIMATED YARN NEEDED:

BLACK: 3 OUNCES WHITE:32 OUNCES